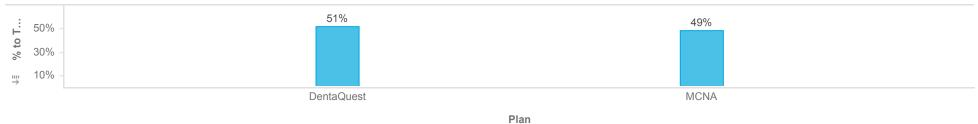


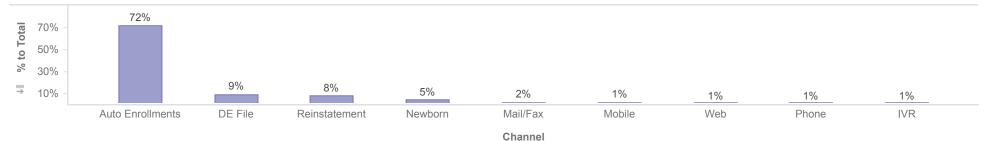
Healthy Louisiana Enrollment by Dental Plan and Source - Total Active Members and New Members Reporting Month: January 2024 Effective Month: February 2024

MAXIMUS°





Enrollments by Source



										Member Count
Plan	Auto Enrollments	DE File	IVR	Mail/Fax	Mobile	Newborn	Phone	Reinstatement	Web	Total
DentaQuest	584,730	104,399	1,778	14,569	12,246	41,960	5,221	68,296	9,853	843,052
MCNA	592,201	40,723	6,416	15,120	11,481	36,521	14,881	66,183	11,166	794,692
Total	1,176,931	145,122	8,194	29,689	23,727	78,481	20,102	134,479	21,019	1,637,744

Description: Members who will be disenrolled at the end of the reporting month are not included. Enrollees who gain and lose eligibility during the reporting month are not included.

Note: Percentages are rounded to the nearest whole number.



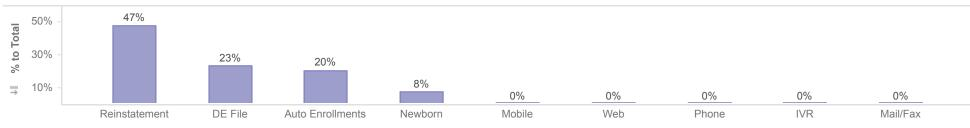
Healthy Louisiana Enrollment by Dental Plan and Source - Total Active Members and New Members Reporting Month: January 2024 Effective Month: February 2024

MAXIMUS°





Enrollments by Source



Channel

	Member Coun									ember Count
Plan	Auto Enrollments	DE File	IVR	Mail/Fax	Mobile	Newborn	Phone	Reinstatement	Web	Total
DentaQuest	4,276	6,821	7	1	92	1,867	12	10,201	38	23,315
MCNA	4,340	3,007	8	0	77	1,471	41	9,799	64	18,807
Total	8,616	9,828	15	1	169	3,338	53	20,000	102	42,122

Description: Members who transfer plan during the reporting month will only be counted once for the month, regardless of how many times the member transfers during the month. Members who will be disenrolled at the end of the reporting month are not included in this report. Enrollees who gain and lose eligibility during the reporting month are not included. Open enrollment transactions are also excluded.

Note: Percentages are rounded to the nearest whole number.