


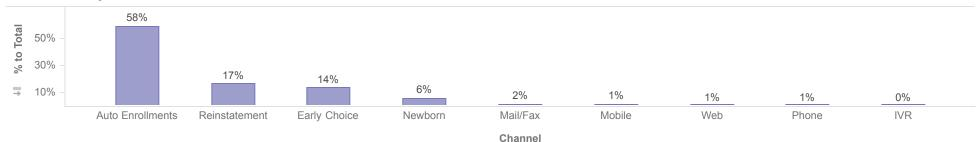
Healthy Louisiana Enrollment by Dental Plan and Source - Total Active Members and New Members Reporting Month: February 2025 Effective Month: March 2025

MAXIMUS





Enrollments by Source



	Memb									Member Count
Plan	Auto Enrollments	Early Choice	IVR	Mail/Fax	Mobile	Newborn	Phone	Reinstatement	Web	Total
DentaQuest	427,540	142,324	1,441	11,624	9,348	45,278	3,946	125,307	7,314	774,122
MCNA	431,952	60,361	5,112	11,929	9,401	36,888	12,037	119,422	8,794	695,896
Total	859,492	202,685	6,553	23,553	18,749	82,166	15,983	244,729	16,108	1,470,018

Description: Members who will be disenrolled at the end of the reporting month are not included. Enrollees who gain and lose eligibility during the reporting month are not included.

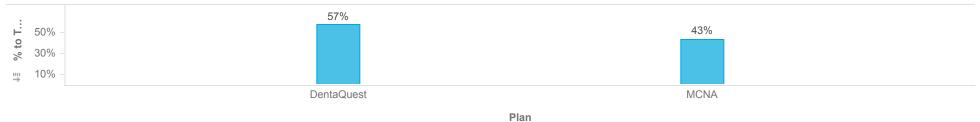
Note: Percentages are rounded to the nearest whole number.



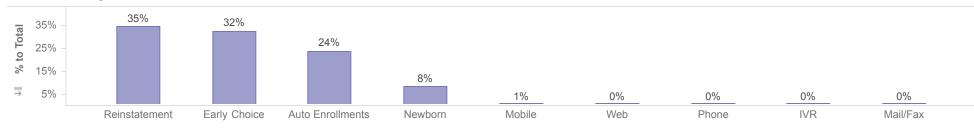
Healthy Louisiana Enrollment by Dental Plan and Source - Total Active Members and New Members Reporting Month: February 2025 Effective Month: March 2025

MAXIMUS





Enrollments by Source



	Member C-									mber Count
Plan	Auto Enrollments	Early Choice	IVR	Mail/Fax	Mobile	Newborn	Phone	Reinstatement	Web	Total
DentaQuest	4,525	8,549	7	1	84	1,899	12	6,889	51	22,017
MCNA	4,567	3,921	13	0	121	1,369	11	6,384	54	16,440
Total	9,092	12,470	20	1	205	3,268	23	13,273	105	38,457

Channel

Description: Members who transfer plan during the reporting month will only be counted once for the month, regardless of how many times the member transfers during the month. Members who will be disenrolled at the end of the reporting month are not included in this report. Enrollees who gain and lose eligibility during the reporting month are not included. Open enrollment transactions are also excluded

Note: Percentages are rounded to the nearest whole number.