

OPH Bureau of Health Informatics

OVERDOSE DATA AND SURVEILLANCE UPDATE





This presenter has no financial or commercial relationship relevant to the educational content of this presentation and/or in the planning of this educational activity.



Louisiana Opioid Surveillance Initiative

- Located in the Office of Public Health, Bureau of Health Informatics
- **Mission**: To assemble and analyze both new and existing data on the opioid epidemic in Louisiana that will provide education, inform prevention of disease and injury, and support intervention and treatment, all aimed at reducing the impact of opioid use disorder in the state.
- Establishing this program as the subject matter experts on opioid use disorder data statewide.



















- Report suspected drug overdoses from emergency department surveillance.
- Collaborate with coroners and toxicology labs to collect descriptions of drug overdose death circumstances.
- Cover costs of comprehensive toxicology testing on behalf of 56 parish coroners.
- Continuation of health outcomes and healthcare utilization data on LODSS (https://lodss.ldh.la.gov)





More than 107,000 Americans died from overdoses last year. This drug is behind most deaths.

Deaths from the synthetic opioid fentanyl increased 23% to account for twothirds of overdoses last year, according to the Centers for Disease Control and Prevention.



Overdose deaths continued to rise in 2021, reaching historic highs

May 11, 2022 · 3:22 PM ET Heard on All Things Considered



In 2021, US drug overdose deaths hit highest level on record, CDC data shows By Deldre McPhillips, CNN The New York Times

Overdose Deaths Reached Record High as the Pandemic Spread

More than 100,000 Americans died from drug overdoses in the yearlong period ending in April, government researchers said.

Bloomberg

US Overdose Deaths Soared 15% to Top 100,000 Last Year, CDC Says

- Opioids accounted for about three-quarters of the total
- Substance abuse has increased sharply during the Covid crisis

Drug Overdose Deaths in the U.S. Are Increasing More in Black and Indigenous Populations

The CDC reports a 44 percent increase in drug overdose fatalities in Black people and a 39 percent increase in Native Americans from 2019 to 2020





COVID-19, drug overdoses drag down U.S. life expectancy in 2021

September 1, 2022

2021 National Data

- CDC has reported a 14.9% increase in drug overdose deaths from 2020.
- In 2021, more than 107,000 individuals died of a drug overdose in the US.
- An estimated 71,238 people died of overdoses from synthetic opioids, 23% over 2020.

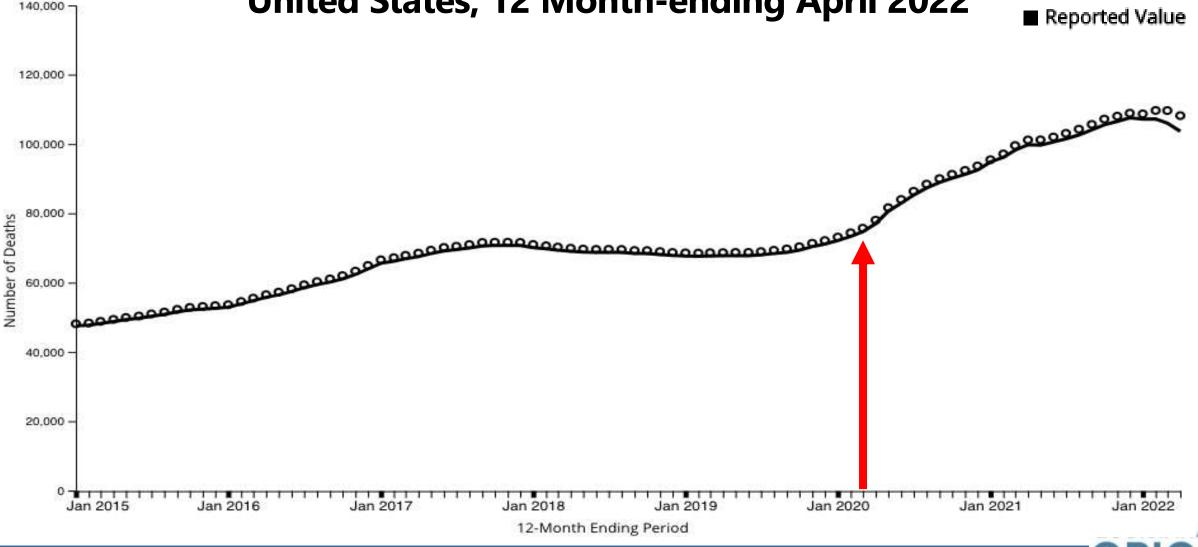






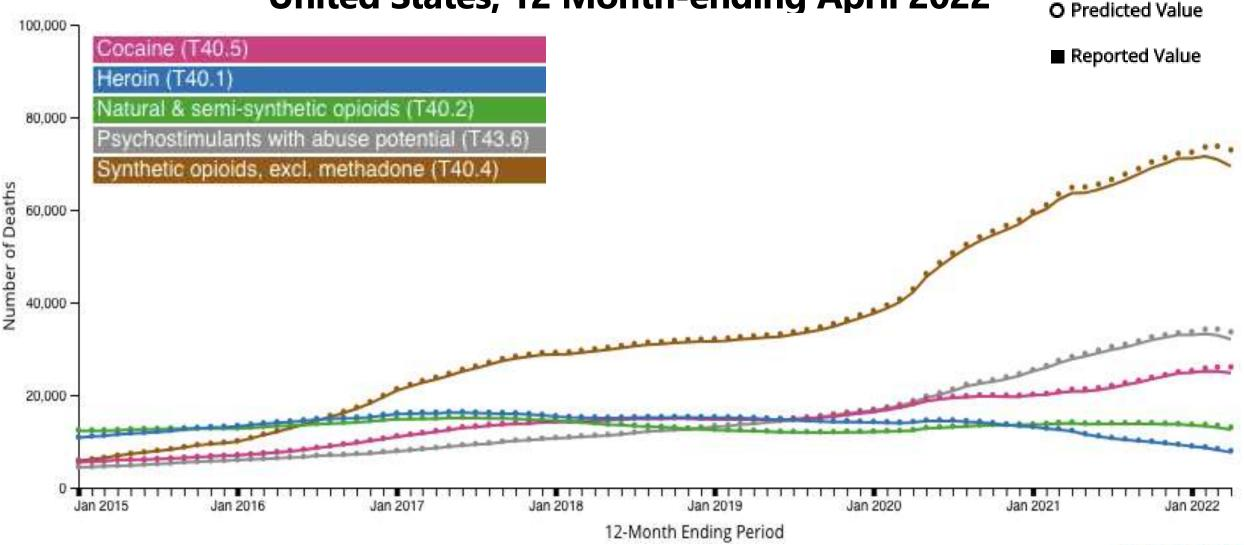
O Predicted Value

Reported Value





Number of Drug Overdose Deaths by Drug Type United States, 12 Month-ending April 2022

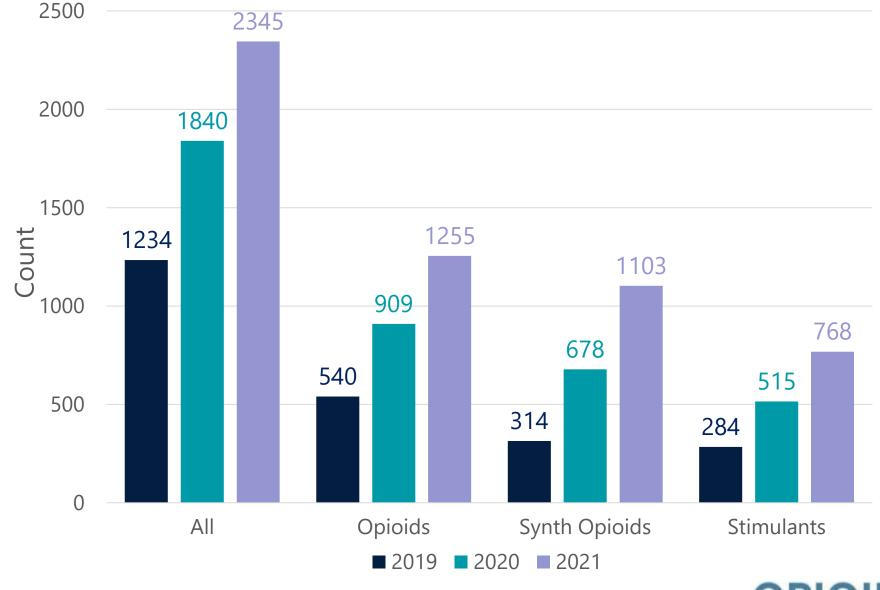






Drug Poisoning Deaths by Type

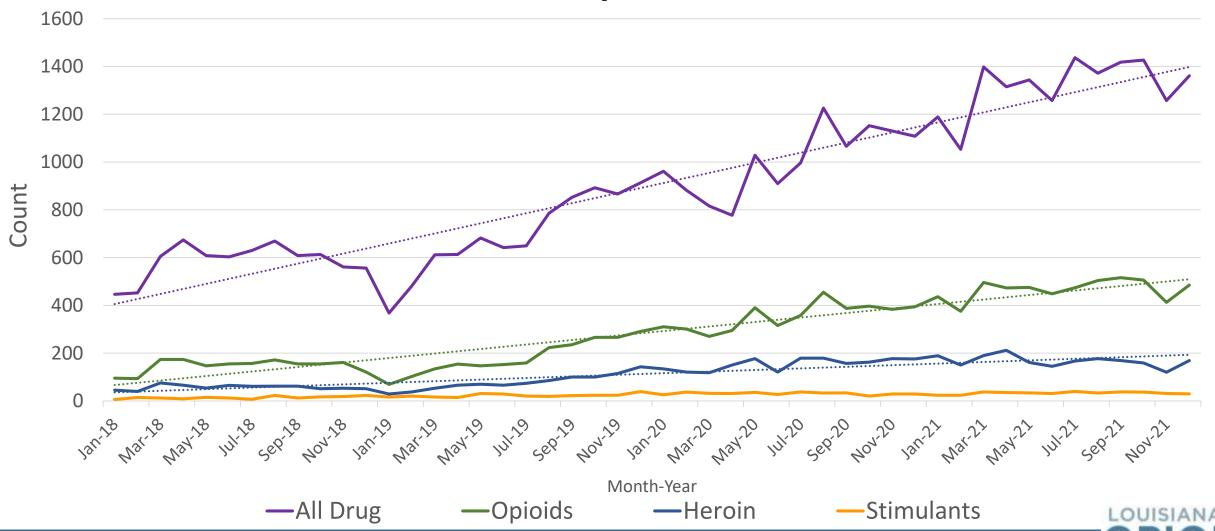
Louisiana, 2019-2021







Emergency Department Overdose Visits by Category Louisiana, 2018-2021







Top Five Prescriptions in Louisiana PMP by Generic Name and Type, 2021

Drug Generic Name	Drug Type	Number of Prescriptions	Percent of Total
Hydrocodone	Opioid	1,570,859	13.4%
Gabapentin	Anticonvulsant/ Nerve pain	1,433,925	12.3%
Dextroamphetamine	Stimulant	1,150,506	9.9%
Alprazolam	Benzodiazepine	914,797	7.8%
Tramadol	Opioid	654,083	5.6%
Other Controlled Substances		5,949,248	51%
Total Prescriptions		11,673,418	100.0%
Source: Louisiana Prescription Monitoring Program, Louisiana Board of Pharmacy.			

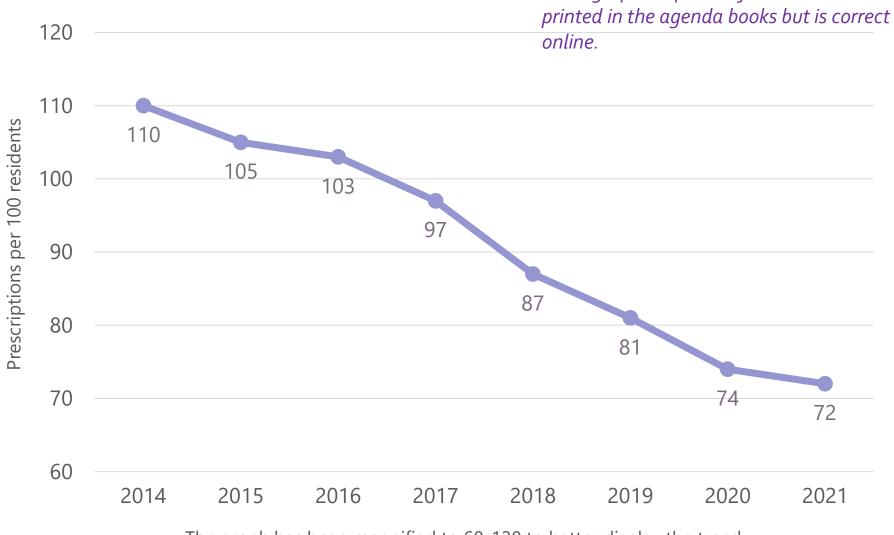
Retrieved 9/01/2022 by the Louisiana Opioid Surveillance Initiative





Total opioid prescriptions per 100 Residents

Louisiana, 2014 – 2021



The graph has been magnified to 60-120 to better display the trend.

Source: Louisiana Prescription Monitoring Program, Louisiana Board of Pharmacy, extracted 08/2022 by the Louisiana Opioid Surveillance Initiative

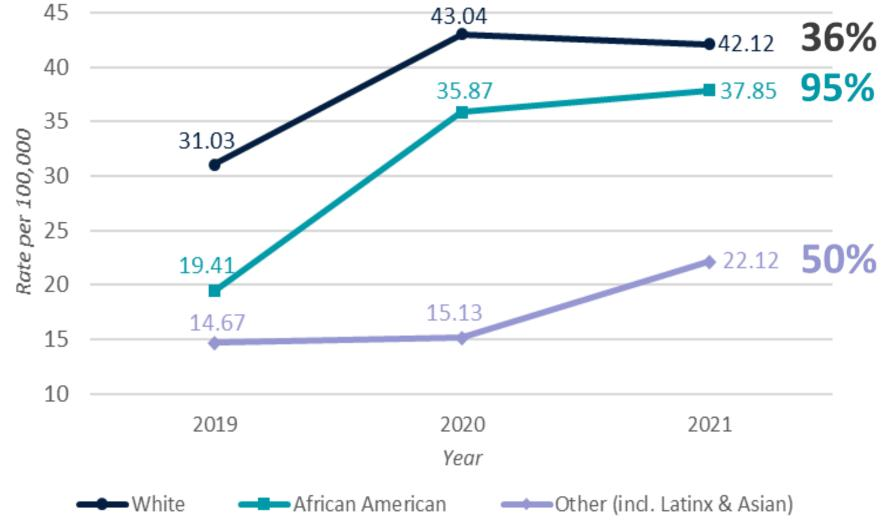




*This graph is updated from the version

Rates of Drug Poisoning Deaths per 100,000 Residents by Race by Year

Louisiana, 2019-2021

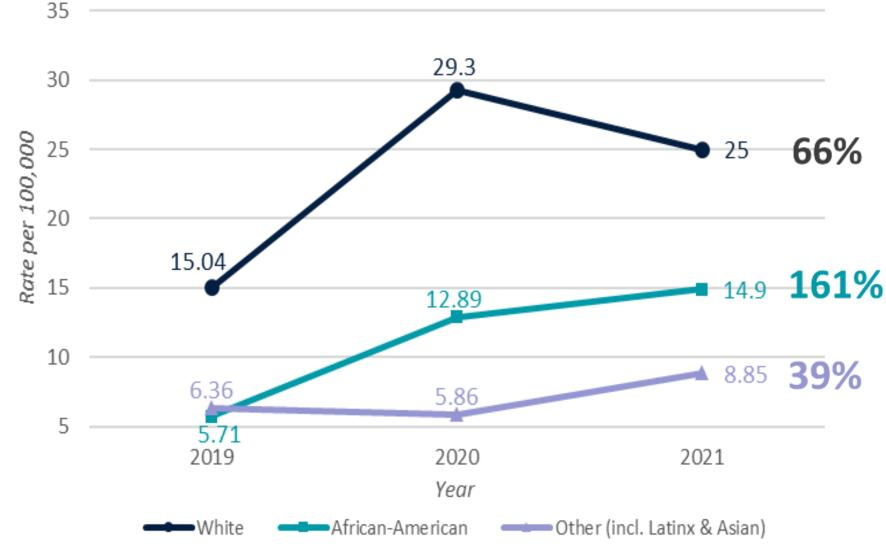






Rates of Opioid Poisoning Deaths per 100,000 Residents by Race by Year

Louisiana, 2019-2021



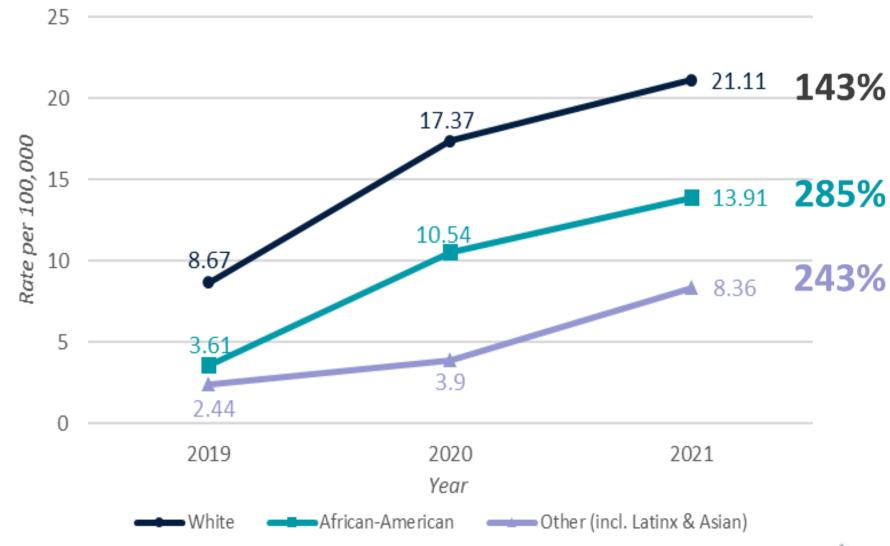




Rates of Synthetic Opioid Poisoning Deaths per 100,000 Residents by Race by Year

Louisiana, 2019-2021







Rates of
Stimulant
Poisoning
Deaths per
100,000
Residents by
Race by Year

Louisiana, 2019-2021







WHY HAS THIS HAPPENED?

COVID-19 Impacts

- Social distancing/isolation
- Shift to telehealth in treatment
- Redirection of public health resources
- Disruption of drug supply chains
- Exacerbation of key determinants of drug use

Street drugs are becoming more toxic.

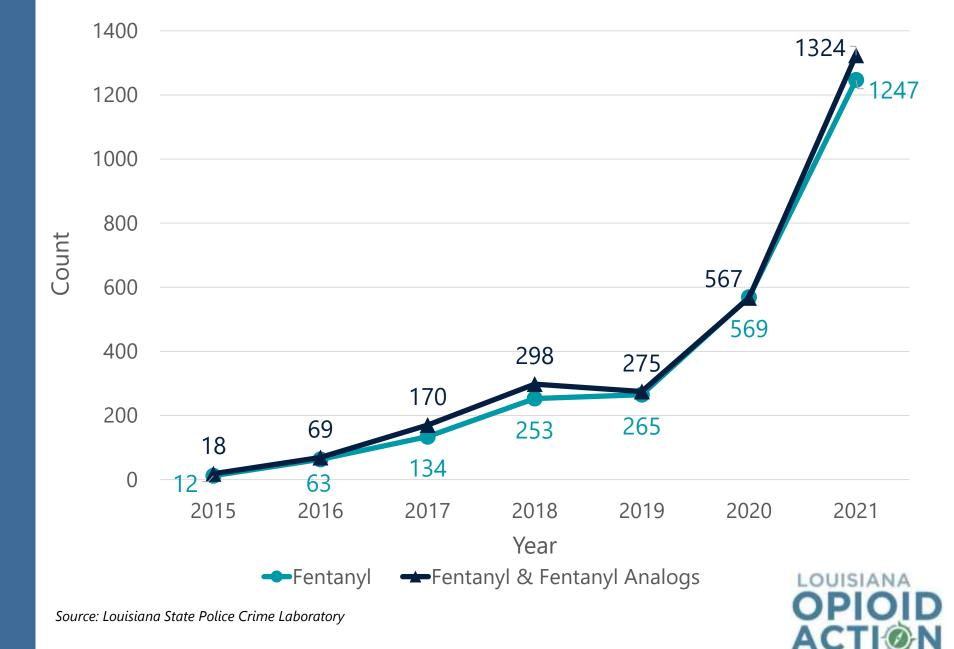
Black Americans exposed to unexpected and toxic levels of fentanyl more often.





Seized Items Testing Positive for the Presence of Fentanyl

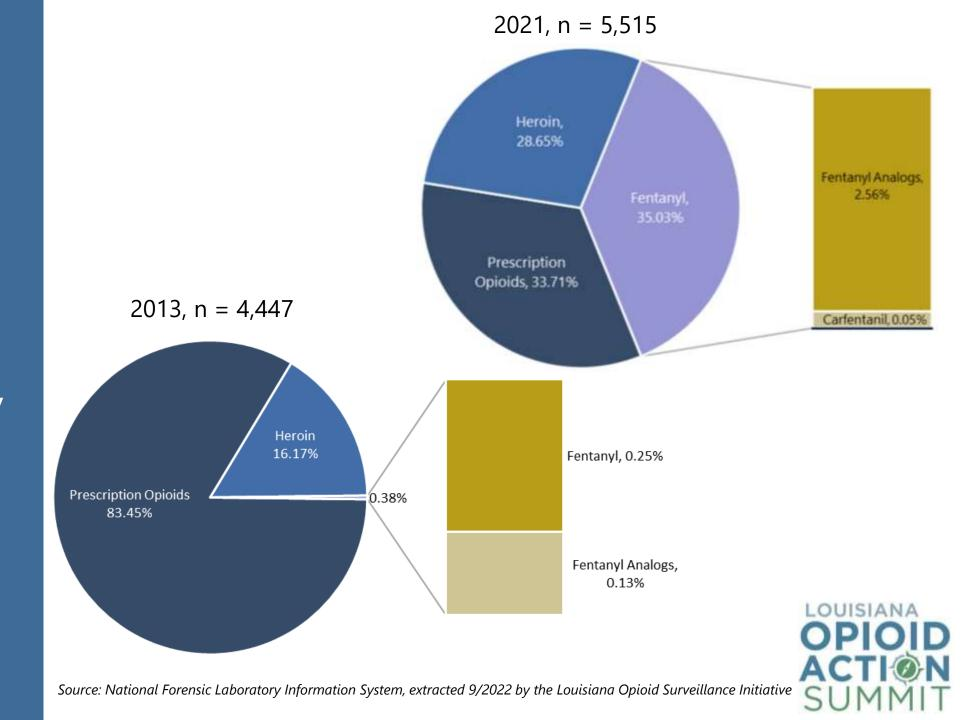
Louisiana 2009-2021





National
Forensic
Laboratory
Information
System (NFLIS)
Drug Chemistry
Analysis

Louisiana, 2021





HOME

VIDEO TUTORIAL



Louisiana Opioid Data and Surveillance System

Dashboard Query Fact Sheets

2,121

Drug-involved deaths (death location), 2020 982

Opioid-involved deaths (death location), 2020

13,890

Drug poisoning-related ED visits, 2018

Stimulant prescriptions per 100 people (prescriber location), 2020

45

74

Opioid analgesic prescriptions per 100 people (prescriber location), 2020

Explore Opioid and Other Drug Data in Louisiana

The Louisiana Department of Health (LDH) is working to address Louisiana's opioid problem by targeting resources for treatment throughout our state with

focused attention on ar supporting these strate development.

https://lodss.ldh.la.gov

The Louisiana Opioid D

understand, analyze, and apply data to statewide opioid abuse reduction efforts. Its goal is to evaluate the impact of programmatic and policy efforts and track the behavior of what is now considered a public health epidemic nationwide.

Data within this system is interactive, and can be viewed in different formats, such as table, graphs and maps. The data displays, which have been carefully designed and reviewed by health experts and data specialists, allow various indicators to be explored geographically and over time. To request custom datasets and data visualizations, please submit a request here.

Acknowledgments: The site was funded through a partnership between the LDH Office of Public Health, Bureau of Health Informatics and the CDC National Center for Injury Prevention and Control, Cooperative Endeavor Agreement 6 NU17CE924870-02-01.

Click here to search Louisiana's drug overdose data

SYSTEM UPDATES

6/15/2022

The opioid surveillance program is updating LODSS as the central location for all of its data visualization and data dissemination products.

- The homepage will remain as a dashboard for quick facts. Clicking the boxes will take the user to the map and graphs for that indicator.
- The query for all overdose-related measures can be accessed using the link at the bottom of the
 - y tab at the top.
 s and public presentations will
 - ct Sheets tab at the top

Tell us what you think!

Subscribe

QUICK LINKS





Find Treatment Now

THANK YOU!

Lee Mendoza, Ph.D.

Director
OPH Bureau of Health Informatics
healthinformatics@la.gov
(225) 342-4901

Contributors/Epidemiologists: Tranettea Williams, MPH, Anne-Sophie Lasley, MPH, Melinda Williams, MPH, Nell Wilson, MPA, Katie Chapman, RN, and Arun Adhikari, Ph.D.



